

GOVERNMENT OF KARNATAKA

DEPARTMENT OF HEALTH & FAMILY WELFARE

COVID-19

MEDIA BULLETIN

DATE: 25-03-2023

The first case of Corona Virus infection, which has caused a pandemic resulting in catastrophic health implications and human miseries throughout the globe, was detected in state on 08.03.2020. It was a case of international traveler returning to Bengaluru Urban.

A robust surveillance system with elaborate contingency plan is in place for limiting the spread of the disease.

In the fight against COVID-19 pandemic an effective intervention in the form of COVID vaccination has been implemented in Karnataka since January 16th 2021 as per Government of India operational guidelines.

The state is addressing the ongoing challenge of COVID 19 through the 5 pillars of Management i.e., "Test- Track- Treat- Vaccinate and Adherence to COVID Appropriate Behaviour".

1	Today's Discharges	107
2	Total Discharges	4035135
3	Today's Tests Conducted	8494
4	Total Tests Conducted	70235718
5	New Cases Reported Today (24.03.2023, 00:00 to 23:59)	155
6	Total Active Cases	683
7	Today's Deaths Reported	0
8	Total Covid Deaths	40279
9	Total Positive Cases	4076139
10	Positivity Rate for the day (24.03.2023, 00:00 to 23:59)	2.63%
11	Weekly Total Positivity Rate [#]	3.60%
12	Case Fatality Rate (CFR) for the day (24.03.2023, 00:00 to 23:59)	0.00%
13	Weekly Case Fatality Rate [#]	0.55%

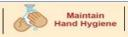
From 19-03-2023 to 25-03-2023

		CUMULATIVE						
SI. No	Intl Airport	No of Intl flights	No of passengers	Passenger tested	Result Recived	Positive Reports	Positive (Mar -2023)	Positive since 2020
1	Bengaluru	35	5187	107	83	3	15	3636
2	Managaluru	4	568	13	4	0	0	678

	Particulars	Cumulative
Α	Total Passengers screened at Air ports	2614671
В	Total Passengers tested at Airports	78540

Date: 25-03-2023







Source: CoWIN Portal district wise report									
	Day 798 (till 3:30 PM)	Cumulative (16.01.2021 to 25.03.2023)							
Achievement of HCW 1st dose	O	766654							
Achievement of HCW 2nd dose	0	767122							
Achievement of HCW Precaution Dose	0	545216							
Achievement of FLW 1st dose	0	946409							
Achievement of FLW 2nd dose	0	949622							
Achievement of FLW Precaution Dose	0	610707							
Achievement of 12-14 years 1st dose	4	2325179							
Achievement of 12-14 years 2nd dose	9	2150701							
Achievement of 15-17 years 1st dose	0	2816403							
Achievement of 15-17 years 2nd dose	О	2719824							
Achievement of 18-44 years 1st dose	8	29396625							
Achievement of 18-44 years 2nd dose	7	29576232							
Achievement of 44-59yrs 1st dose	1	11601242							
Achievement of 44-59yrs 2nd dose	0	11776620							
Achievement of above 60 years 1st dose	0	7321562							
Achievement of above 60 years 2nd dose	0	7450851							
Achievement of 18+ years Precaution Dose	47	6714184							
Achievement of 60+ years Precaution Dose	3	3711286							
Achievement of > 45 years 1st dose	1	18922804							
Achievement of > 45 years 2nd dose	O	19227471							
Total 1st dose administered	13	55174074							
Total 2nd dose administered	16	55390972							
Total Precaution Doses administered	50	11581393							
Total Achievement	79	122146439							
Severe AEFIs	0	2							
Serious AEFIs	0	23							

LABORATORY DATA

Test done details -24-03-2023


Date	Rapid Antigen Detection Test	RT PCR & Other methods	Total Test		
Today	3459	5035	8494		
Cumulative Total (For 2023 till today)	179296	325874	505170		
Cumulative Total (For 2022)	3165442	9977684	13143126		
Cumulative Total (For year 2021)	6954678	35436679	42391357		
Cumulative Total (for year 2020)	3726803	10469262	14196065		
Cumulative Total (Tilldate)	14026219	56209499	70235718		

	G	enome Se	quencing CO	OVID -19	Variants id	lentified	till date			
SI.			21- Dec-2021		2- Dec-2022		-Mar-2023	Grand Total		
No.	VoC/VoI	VOC % contribution		VOC reported	% contributio	VOC reported	% contribution	VOC reported	% contribution	
1	Alpha	156	3.50%	-	-	1		156	0.79%	
2	Beta	8	0.20%	-	-	-		8	0.04%	
3	Delta & its Sublineages	4027	90.70%	599	4.02%			4626	23.56%	
4	Others (ETA/kappa/ pango)	184	4.10%	961	6.45%	101	32.47%	1246	6.34%	
5	Omicron of Which	66	1.50%	13319	89.50%	210	67.52%	13595	69.25%	
5a	BA 1.1.529	62	93.90.%	1809	13.58%	2	0.09%	1873	13.77%	
5b	BA1	4	6.10%	132	0.99%			136	1.00%	
5c	BA2	-		9904	74.53%	14	6.66%	9918	72.95%	
5d	BA3	-	-	19	0.14%			19	0.13%	
5e	BA4	-	-	102	0.76%	0		102	0.75%	
5F	BA5	-	-	1132	8.49%			1132	8.32%	
	(i) XBB			221	1.65%	194	92.30%	415	3.05%	
	Total	4441		14879		311		19631		

^{*}Data received from SSU.









Programmatic Updates

Mental Health Counselling Data (held on 24.03.2023)

No of patients counselled	Cumulative No of patients counselled
0	2808034

1	Karnataka has operationalised State Control Room & District Control Room for real time monitoring, address COWIN portal issues, AEFI queries and media scanning.
02	"Corona Watch" Mobile AP-P- can be downloaded from https://covid19.karnataka.gov. in In this app you can see
	the spots visited by Positive Patients up to 14 days Prior to testing Positive. Also, it shows the nearest First
	Respondent Hospitals and Helpline numbers.
03	During the COVID-19 lockdown period, for assisting public on fever, cold, cough & respiratory Problems
	a unique helpline Number 14410 called "Apthamitra" has been started by Government of Karnataka. 210 lines
	have been reserved for receiving calls of COVID-19.
04	To know the Result of the Covid test using SRF ID, please followthe link-
	https://www.covidwar.karnataka.gov.in/service1

Appeal to Public: Any individual who has been in personal contact with COVID-19 infected person must remain in Home Isolation irrespective of having any symptoms or not. Also, should self-notify if symptomatic to nearest Government Hospital or free call "Aptamitra" Helpline 14410. Follow COVID appropriate behavior such as maintain personal hygiene, wear mask covering both nose and mouth, use tissue paper/handkerchief while coughing or sneezing, frequently wash hands with soap and water or use hand sanitizer, maintain social distance and avoid attending mass social gatherings etc.,

All the Guidelines and Advisories are available at State Health and Family Welfare Department Website:

https://karunadu.karnataka.gov.in/hfw/kannada/Pages/covid-19.aspx

Govt. of Karnataka Official COVID-19 Information Website:

http://covid19.karnataka.gov.in

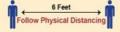
Date: 25-03-2023

COVID-19 Vaccination Program Information:

	District wise COVID-19 vaccination coverage																				
_			7 7A S	10000	25.03.2023, 3:30 PM (Source: District wise coverage in CoWIN Achievement of 12-14 Achievement of 15-17 Achievement of 18-44 Achievemen							N Portal) Achievement	Achievement		1677 198						
	District	Achievem	ent Health C	are Worker	Achieven	ent Front Li	ne Worker		ars		ars		ars	Achievement	of 45+ years	of 18+ years	of 60+ years		Total Ad	chievement	
SI.No.		1st Dose	2nd Dose	Precaution Dose	1st Dose	2nd Dose	Precaution Dose	1st Dose	2nd Dose	1st Dose	2nd Dose	1st Dose	2nd Dose	1st Dose	2nd Dose	Precaution Dose	Precaution Dose	1st Dose	2nd Dose	Precaution Dose	Total Doses Administered
1	BBMP	210432	207280	99803	382052	373682	146764	297516	254671	361872	356122	5759057	5673991	2678549	2645474	847255	402707	9689478	9511220	1496529	20697227
2	Belagavi	44528	44845	38293	69155	69213	56500	188091	177662	232788	227724	2093251	2142164	1438683	1477869	408709	292397	4066496	4139477	795899	9001872
3	Mysore	40382	40875	27151	36042	36593	21804	109409	108266	135339	134858	1389159	1409772	1035511	1056071	509287	216949	2745842	2786435	775191	6307468
4	Bellary	22180	22599	20199	21523	21524	14633	126598	119998	157176	151503	1304893	1325520	749176	770578	404866	142773	2381546	2411722	582471	5375739
5	Tumkur	22971	23071	19934	20666	21978	14541	90168	81739	100682	97151	1077507	1079289	914909	928243	185985	113582	2226903	2231471	334042	4792416
6	Kalaburgi	23725	24007	14425	25978	26079	17282	120383	105082	151095	129137	1159555	1183568	658624	685824	154612	77833	2139360	2153697	264152	4557209
7	Vijayapura	16706	16991	12781	27566	27575	23902	100525	98473	118089	106921	1036558	1015798	640368	645098	253924	124411	1939812	1910856	415018	4265686
8	Dakshina Kannada	50266	48863	30221	14149	14562	12270	71765	67971	96011	95114	946338	955110	707647	712649	115692	89950	1886176	1894269	248133	4028578
9	Dharwad	22160	22259	19827	18317	18856	20101	74375	64792	84028	79647	902948	908848	567542	583076	186570	94079	1669370	1677478	320577	3667425
10	Hassan	17500	17788	14432	18297	18898	13927	51464	49004	60606	58282	734311	741692	610340	623356	239684	186420	1492518	1509020	454463	3456001
11	Bagalkot	18111	18325	14015	26216	26195	14267	81931	71988	93039	88739	841115	838744	538130	544685	148263	91863	1598542	1588676	268408	3455626
17	Mandya	15343	15590	14152	14442	15038	13655	54427	51484	60344	59909	691623	715261	633306	653055	254385	187866	1469485	1510337	470058	3449880
13	Raichur	14963	15297	13450	11493	11952	12244	86775	82066	82595	81068	874105	882356	465394	475558	206949	78311	1535325	1548297	310954	3394576
14	Bangalore Urban	35048	34254	21038	28908	30727	29192	56462	50752	62395	61672	950373	931877	388679	378100	231041	66281	1521865	1487382	347552	3356799
15	Chitradurga	13633	14283	14926	30005	29676	33502	60740	54835	75408	73273	701028	706883	541264	549511	166037	134435	1422078	1428461	348900	3199439
16	Shimoga	23172	22800	14411	18198	18050	9741	58274	49861	72266	70070	736037	731617	555689	562897	166947	81250	1463636	1455295	272349	3191280
17	Bidar	13603	13864	11780	22583	22960	16999	73134	67095	87232	85291	739640	764312	487462	510320	117480	79173	1423654	1463842	225432	3112928
18	Davanagere	15959	15944	11748	15943	16331	8424	54102	53396	79832	79130	697429	705373	519648	532566	198551	103088	1382913	1402740	321811	3107464
19	Kolar	14830	15157	13878	17451	18127	19243	55059	51971	76044	72652	721707	750053	452199	470947	204214	130735	1337290	1378907	368070	3084267
20	Haveri	9738	9896	8819	9053	9505	8477	59515	59135	76739	73329	727793	730010	460341	471159	128549	77299	1343179	1353034	223144	2919357
21	Koppal	10231	10364	11131	12269	12634	12547	67181	66480	84049	82476	626507	621332	355389	366640	213341	90153	1155626	1159926	327172	2642724
22	Uttar Kannada	15452	15548	13495	11067	11394	9333	44645	44058	57304	56262	575223	578275	472861	482341	131428	95681	1176552	1187878	249937	2614367
23	Udupi	24295	24330	19030	7315	7576	6916	35901	35876	49362	48965	510660	506901	463478	463261	146958	149997	1091011	1086909	322901	2500821
24	Chikkaballapur	9716	9921	9147	10770	11066	8874	44788	43144	59063	58221	546842	546750	417652	425497	200090	95205	1088831	1094599	313316	2496746
25	Yadgir	6255	6430	6433	17768	17816	12801	63198	52338	63322	58143	529629	547831	290156	306072	184143	59924	970328	988630	263301	2222259
26	Bangalore Rural	11354	11622	10572	17601	18590	16418	39917	37791	41387	40119	513249	553636	297419	298342	165772	54409	920927	960100	247171	2128198
27	Ramanagara	9262	9593	9106	12908	13422	13476	34080	31281	40087	38895	450501	463213	357906	365748	140828	121132	904744	922152	284542	2111438
28	Chikamagalur	10132	10319	8757	7874	8249	4976	33889	33572	42414	42261	423084	435203	379090	383993	131137	76231	896483	913597	221101	2031181
29	Gadag	10371	10528	9201	8980	9233	7034	41930	38755	59185	57720	487443	480970	313461	317798	89456	62202	921370	915004	167893	2004267
30	Chamarajanagar	7992	8112	7255	7017	7222	6481	30428	28833	32327	31756	427974	419891	351596	357697	114833	93019	857334	853511	221588	1932433
31	Kodagu	6344	6367	5806	4803	4899	4383	18509	18332	24323	23414	221086	229992	180335	183046	67198	41931	455400	466050	119318	1040768
	Total	766654	767122	545216	946409	949622	610707	2325179	2150701	2816403	2719824	29396625	29576232	18922804	19227471	6714184	3711286	55174074	55390972	11581393	122146439

Date: 25-03-2023





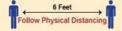




	Districtwise Abstract of COVID-19										
SI. No	District Name	Today's Positives	Total Positives	Today's Discharges	Total Discharges	Total Active Cases	Today's Reported Covid Deaths	Total Covid Deaths	Death due to Non-Covid reasons		
1	Bagalakote	0	41211	0	40841	1	0	369	0		
2	Ballari	9	117487	0	115658	39	0	1788	2		
3	Belagavi	0	101838	0	100824	6	0	1006	2		
4	Bengaluru Rural	5	80421	0	79499	9	0	913	0		
5	Bengaluru urban	58	1879509	93	1862164	350	0	16994	1		
6	Bidar	1	30075	0	29647	4	0	420	4		
7	Chamarajanagara	0	44381	0	43842	0	0	528	11		
8	Chikkaballapura	2	56211	0	55743	5	0	462	1		
9	Chikkamagaluru	1	58103	0	57682	14	0	407	0		
10	Chitradurga	0	46641	0	46395	4	0	242	0		
11	Dakshina Kannada	2	137223	1	135355	6	0	1852	10		
12	Davanagere	0	58205	0	57566	11	0	628	0		
13	Dharwada	3	86420	0	84999	4	0	1410	7		
14	Gadag	0	30702	0	30360	3	0	339	0		
15	Hassana	7	145883	0	144557	15	0	1309	2		
16	Haveri	2	27249	0	26572	2	0	675	0		
17	Kalaburagi	7	77740	8	76830	18	0	892	0		
18	Kodagu	1	50910	0	50548	7	0	354	1		
19	Kolara	0	64300	0	63627	6	0	667	0		
20	Koppala	0	41594	0	41048	1	0	545	0		
21	Mandya	0	102478	0	101764	2	0	712	0		
22	Mysuru	9	234138	3	231535	28	0	2575	0		
23	Raichuru	1	46343	2	45970	4	0	369	0		
24	Ramanagara	0	31335	0	30986	0	0	349	0		
25	Shivamogga	41	84986	0	83712	127	0	1146	1		
26	Tumakuru	0	160881	0	159658	0	0	1223	0		
27	Udupi	2	96466	0	95912	4	0	550	0		
28	Uttara Kannada	2	72101	0	71275	7	0	819	0		
29	Vijayapura	2	41244	0	40717	5	0	522	0		
30	Yadagiri	0	30028	0	29816	1	0	211	0		
31	Others*	0	36	0	33	0	0	3	0		
Total 155 4076139 107 4035135 683 0							40279	42			











Annexure – I

Today's Discharges									
SI.No	District Name	Total	Patient Number*						
1	Bagalakote	0	0						
2	Ballari	0	0						
3	Belagavi	0	0						
4	Bengaluru Rural	0	0						
5	Bengaluru Urban	93	4131652 4131654 4131655 4131659 4131664 4131670 4131673 4131674 4131675 4131677 4131682 4131683 4131690 4131696 4131699 4131702 4131712 4131726 4131745 4131748 4131751 4131752 4131753 4131754 4131757 4131759 4131763 4131764 4131765 4131768 4131550 4131771 4131840 4131843 4131847 4131852 4131861 4131875 4131885 4131894 4131895 4131896 4131904 4131905 4131906 4131908 4131909 4131912 4131913 4131916 4131633 4131697 4131703 4131725 4131744 4131758 4131762 4131769 4131773 4131777 4131782 4131783 4131790 4131796 4131802 4131804 4131807 4131814 4131835 4131832 4131833 4131917 4131813 4131829 4131834 4131836 4131893 4131902 4131118 4131195 4131226 4131233 4131701 4131775 4131789 4131873 4131874 4131661 4131666 4131672 4131680 4131817 4131821						
6	Bidar	0	0						
7	Chamarajanagara	0	0						
8	Chikkaballapura	0	0						
9	Chikkamagaluru	0	0						
10	Chitradurga	0	0						
11	DakshinaKannada	1	4132036						
12	Davanagere	0	0						
13	Dharwada	0	0						
14	Gadag	0	0						
15	Hassana	0	0						
16	Haveri	0	0						
17	Kalaburagi	8	4131812 4131815 4131818 4131820 4131822 4131827 4131976 4131972						
18	Kodagu	0	0						
19	Kolara	0	0						
20	Koppala	0	0						
21	Mandya	0	0						
22	Mysuru	3	4131926 4131931 4131923						
23	Raichuru	2	4131953 4131954						
24	Ramanagara	0	0						
25	Shivamogga	0	0						
26	Tumakuru	0	0						
27	Udupi	0	0						
28	Uttara Kannada	0	0						
29	Vijayapura	0	0						
30	Yadagiri	0	0						
* Dationt	Total	107							

^{*} Patient numbers are State P Code

Annexure – 2

No COVID-19 Death reported today.



6 Feet Follow Physical Distance





